PoE++ to USB-C Digital Power & Data Station User Manual

Packing list

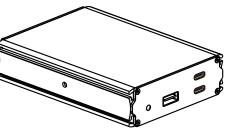
After unpacking, please check if the accessories in the package are complete according to the packing list. If anything is missing, please contact your supplier as soon as possible.

Accessories	Quantity
Digital Power & Data Station	1 unit
Mounting Accessory	1 unit
User Manual	1 unit
USB-C to C Cable	1 unit

Product Introduction

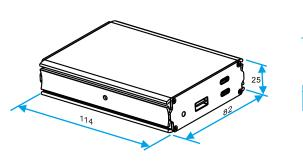
The product is a PoE++ to USB-C Digital Power & Data Station. It is different from the existing stations on the market and can provide you with functions beyond expectations. It adopts PoE++ technology.

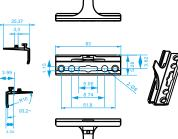
It adopts safe low-voltage input, provides Gigabit network and quick charging through USB-C, compatible with USB-A quick charging, and expands RJ-45 Gigabit network. It can provide your laptops and mobile devices with a safe quick-charge and Gigabit network at the same time.



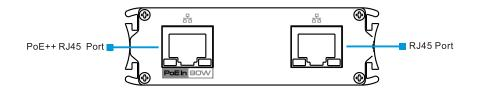
Appearance and Dimension

Size:(mm)

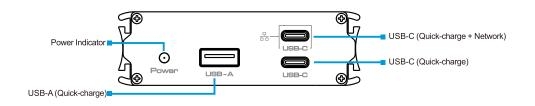




Front Panel



Rear Panel



Features and Highlights

Four-in-one for Quick-charge & Gigabit Network

- 1*USB-C: quick-charge up to 60W and Gigabit network at the same time
- 1*USB-C: quick-charge up to 20W
- 1*USB-A: quick-charge up to 20W
- 1*RJ45: Gigabit network, transmission with lossless rate

High Efficiency & Great Compatibility

Quick-charge

Supports 2*quick-charge USB-C ports, compatible with PD3.0, QC4.0, QC3.0/2.0 Supports 1*quick-charge USB-A port, compatible with QC3.0/2.0 Supports charging laptops and mobile devices Total charging power budget: 65W

• Safe using with PoE++ power input Compatible with IEEE 802.3bt

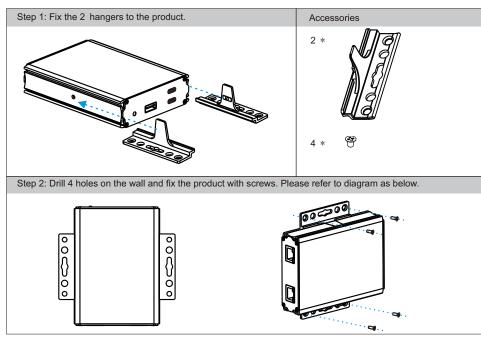
Digital Power & Data Station ► ►

Installation Steps

(1)Before installation, please disconnect the power supply of each signal source and equipment. Live installation may damage the transmission equipment.

(2)The product supports desktop and hanging on the back of the desktop.

The hanging on the back of the desktop steps are shown in the following table:



Caution

To maximize charging efficiency, the USB-C (Quick charging + Network) port is recommended.

Please find the following solution when the device doesn't work. Please confirm if the installation is correct:

Please confirm if the RJ45 cable order in accordance with the EIA/TIA568A or 568B industry standards.

- Please do not connect the network device which consumption exceeds the maximum output consumption of the port.
- Please replace a normal device with a failure one to check if the device is broken.
- If the PC cannot connect to the Internet by Digital Power & Data Station, please scan the QR code below to download the driver and install the driver to PC.
- Some old mobile phone models, such as Apple mobile phones or Android mobile phones, cannot access the Internet, because the mobile phone system does not have the corresponding network card driver.
- $\ensuremath{\boldsymbol{\cdot}}$ If the problem still exists, please contact the factory.



Driver for Windows & Linux & MacOS

Specifications

Items	Digital Power & Data Station			
Hardware Specificati	ons			
Fixed Port	1*10/100/1000Mbps PoE++ RJ-45 port (Cat5e or better cable) 1*10/100/1000Mbps RJ-45 Port (Cat5e or better cable) 1*USB-C (Quick-charge + 10/100/1000Mbps network) 1*USB-C (Quick-charge) 1*USB-A (Quick-charge)			
Led Indicator	1*Power Indicator (Green)			
Dimensions (mm)	114mm*82mm*25mm			
Net Weight	245g			
Installation	Desktop/Hanging on the back of the desktop			
Material	Metal shell			
Protocol	Wetar shell			
11010001	USB-C (Quick-charge + Network)	USB-C (Quick-charge)	USB-A (Quick-charge)	
Protocol Supported	PD3.0	PD3.0, PPS, QC4.0, QC3.0/2.0 Apple 2.4A, Samsung AFC, Huawei FCP/SCP, DCP1.5A, VOOC	QC3.0/2.0, Apple 2.4A, Samsung AFC, Huawei FCP/SCP, DCP1.5A, VOOC	
Power Budget	1	1	•	
Single Port	USB-C (Quick-charge + Network) 60W(Max)	USB-C (Quick-charge) 20W(Max)	USB-A (Quick-charge) 20W(Max)	
	5V/2A, 9V/3A, 12V/3A, 15V/3A, 20V/3A	5V/3A, 9V/2.22A, 12V/1.67A, PPS: 3.3V~11V/1.8A	5V/3A, 9V/2A, 12V/1.67A	
Double Ports	USB-C (Quick-charge + Network) + USB-C (Quick-charge)	USB-C (Quick-charge + Network) + USB-A (Quick-charge)	USB-C (Quick-charge) + USB-A (Quick-charge)	
	65W in Total (Max) • USB-C (Quick-charge + Network) : 45W(Max) 5V/2A, 9V/3A, 12V/3A, 15V/3A, 20V/2.25A • USB-C (Quick-charge) : 20W(Max) 5V/3A, 9V/2.22A, 12V/1.67A, PPS: 3.3V~11V/1.8A	65W in Total (Max) • USB-C (Quick-charge + Network) : 45W(Max) 5V/2A, 9V/3A, 12V/3A, 15V/3A, 20V/2.25A • USB-A (Quick-charge) : 20W(Max) 5V/3A, 9V/2A, 12V/1.67A	15W in Total (Max) 5V/3A	
Triple Ports	USB-C (Quick-charge + Network) + USB-C (Quick-charge) + USB-A (Quick-charge): 60W in Total (max) • USB-C (Quick-charge + Network) : 45W(Max) • USB-C (Quick-charge) + USB-A (Quick-charge): 15W(Max)			
PoE				
PoE Standard	IEEE 802.3bt Power over Ethernet			
PoE Pin Assignment	3/6/4/5 (+), 1/2/7/8(-)			
Input Voltage	41.1~57V DC			
Single Port	≥71.3W			
Environments				
Operating	Temperature: -5°C~45°C Relative Humidity: 5%~95% (Non-condensation)			
Storage	Temperature: -40°C~75°C Relative Humidity: 5%~95% (Non-condensation)			
Certifications	•			
Certifications	CE, FCC			

Version: V1.0, updated 2022.08.11.

The information in this document is subject to change without notice.

Every effort has been made in the preparation of this document to ensure accuracy of the contents, but all statements, information, and recommendations in this document do not constitute a warranty of any kind, express or implied.